Welcome to Transition 2019







What is Transition?

Transition is an extension of the Preschool philosophy of learning by experience and is a period of time in which the child consolidates attitudes, skills and concepts in readiness for greater success in a more formal Year One program.

Each child's development is unique. A wide range of experiences are provided in Transition to help children develop a variety of skills and prepare them for more structured learning.

The Transition program assists the physical, social, emotional and intellectual development of the child.

The aim of the program is to create an environment where the child:-

- Develops confidence, self-worth, independence, self-discipline, self-reliance and initiative
- Develops a happy and positive attitude towards learning
- Learns to develop good work habits
- Experiments, creates, explores, investigates, enquires and discovers
- Is encouraged to understand him/herself and others
- Develops social skills including cooperation, sharing, caring and respect for others and their belongings as well as school resources
- Continues to develop gross motor skills, that is co-ordination and skills using larger parts of the body and fine motor skills using smaller parts such as hands and fingers

The program will cover English, Mathematics, History, Geography, Science, Technology and Design, Physical and Health Education and The Arts. Many of these areas are integrated through play and investigation.

At Larrakeyah Primary School we follow the Australian Curriculum. The Transition year is referred to as Foundation. Please see http://www.australiancurriculum.edu.au/ for more information.

ENGLISH

In Transition your child will have a language enriched program of speaking, listening, writing, reading and viewing. We implement an integrated literacy program. The children will be immersed in a print rich environment of stories, drama and poetry.

Reading

The shared reading of big books in the classroom is a way of introducing children to an understanding of how print works. When your child brings his/her reading book home, share it with him/her rather than expecting him/her to read it. The importance of reading to, or with your child can not be overemphasised. The following points may assist you when your child reads to you.

- Give close attention and show interest in the story.
- Be enthusiastic about every attempt to make sense out of print. Sometimes what a child reads will be different from the printed text. This is acceptable if the basic meaning is not changed. Insistence upon being word perfect may quickly discourage the young reader.
- Patience is very important. When your child is attempting to work out the text, pause and allow him/her to try out the strategies he/she has learnt to "unlock" the text. These include reading to the end of the sentence, re-reading the sentence and asking him/herself which word would make sense.
- Encourage the child's attempts at self-correction and praise his/her effort.
- Always encourage your child to read for meaning. Ask him/her to re-tell the story in his/her own words as this will indicate how well s/he understands the text.



Magic 300 words

In our classrooms you will see lists of words written on different coloured card. These words are known as "Magic/Sight" words and it is important for children to be able to read and recognise these words as they progress through the Transition year. Your child will bring home a list of words to practise reading and recognising along with their home reader. Again, this is meant as a light hearted activity for you and your child to do together. When your child feels ready they can have a try to read the words from the list at school. When they achieve success they then move on to the next list/ or colour.

Handwriting

We use the Victorian Handwriting Font, in line with NT Education Department policy, an example of which is included in this booklet. In Transition we use the Casey Caterpillar program to teach children handwriting. The Casey Caterpillar program was developed by Barbara Brann, an Australian educational specialist. The program begins with the Casey Caterpillar story and, through the story children are introduced to a series of different shapes. Shapes introduced through the story assist children to form letters correctly. The program also focuses on left to right progression and writing on lines. Included in this booklet are the shapes used in the Casey Caterpillar Program.

Mathematics

Mathematics is best learned through activities using real materials with hands on experiences. This assists in the ability to work mathematically, through investigating, problem solving and developing an understanding of Number and Algebra, Measurement and Geometry and Statistics and Probability. Please see the Australian Curriculum website cited for more information.



Assessment of Student Competencies

Assessment of Student Competencies in Transition (ASC) is conducted every year by the NT Department of Education in government schools. This is an assessment for all students in Transition who are enrolled to enter Year 1 in 2018. The ASC consists of 47 Competencies grouped into 4 Domains: Motor Skills, Healthy Living, Literacy and Numeracy. It screens non-cognitive behaviours such as gross, fine and perceptual motor skills, self-care skills, as well as early literacy in speaking and listening, reading and writing and aspects of early numeracy, namely number, space and measurement. The non-cognitive behaviours are important pre-requisites for learning. Transition students are required to be assessed in Term 1 and Term 4.

General Information

The school hours are from 8.15 am to 2.45 pm. Recess is from 10.15 am until 10.45 am and lunch is from 12.45 pm until 1.30 pm. Transition children may start their recess and lunch earlier to allow them more time for eating.

A healthy breakfast will help them through until recess time. Please ensure that some recess food is packed along with the lunch.

A full and structured day at school is tiring for young children until they have settled in to the new routine. Early bedtime during the school week is recommended.

Whilst children are encouraged to bring things of interest to share with others at school, we do not wish them to bring any items of value as loss or damage causes distress.

Larrakeyah Primary School regularly hold school assemblies. All dates and notifications for these can be found on our school website or the newsletter. If you child is receiving an award, contact will be made prior to the assembly. All families are encouraged to join us during these times.

General Requirements

- All personal belongings (hat, bag, lunch boxes, and library bags) should be clearly marked with your child's name.
- A library bag is needed to protect books borrowed from the school library.
- Please inform us about your child's absence by phone or in writing.
- If your child becomes unwell in school you will be contacted and asked to take him/her home.
- Please make sure that the school has your current address and telephone contact (home and business)

Communication

- Please feel welcome to come into the classroom as your assistance will be greatly appreciated. Children really enjoy having their parents come into the classroom to help.
- Discussions about your child are more appropriate at the end of the school day or by appointment. Official parent interviews take place at the beginning of Term One and Term Three.
- Weekly newsletters are uploaded onto the school website each Wednesday. Please make sure you visit our website to access this on a weekly basis, as it provides information. If you would prefer this to be emailed to you please let the front office staff know.



Home Learning

In Transition your child will be encouraged to read at home every day and to experiment with "writing" if s/he wishes. There will also be lists of the Magic 100 words for children to learn to assist them with literacy activities.

Parents are Partners in Education.

You as the parent hold the first key to your child's learning but an effective partnership between parents and teachers greatly enhances your child's learning in school.

Uniforms

		Boys	Girls					
MOST COMPULSORY ITEMS AVAILABLE FOR PURCHASE AT THE SCHOOL FRONT OFFICE	Shirts	School polo shirt with Larrakeyah PS logoYear 6 Shirt	School polo shirt with Larrakeyah PS logoYear 6 Shirt					
	Shorts	Navy shorts with sky blue pipingNo jogging or bike pants	Navy shorts with sky blue pipingNo jogging or bike pants					
	Dress		 Blue and white collared check dress 					
	Skorts		Navy skorts with sky blue piping					
	Shoes	 Sandals Lace up or Velcro shoes Trainers NO slip-on shoe or thongs 	 Sandals Lace up or Velcro shoes Trainers T-bar style buckled shoes/Lady Janes NO slip-on, thongs or ballet style shoes 					
	Hats	 Navy bucket hat with school logo Navy wide brimmed hat No ball caps or visors 	 Navy bucket hat with school logo Navy wide brimmed hat No ball caps or visors 					
	Socks	Preferably white, grey, navy or black	 Preferably white, grey, navy or black 					

The full and comprehensive copy of the Uniform Policy can be found on the school website.

School Bags

Please don't buy small novelty bags. Backpacks need to be able to hold a lunch box, drink bottles, hat, and a jumper in the dry season, A4 reader folder and library books.





Lunch Boxes

Due to limited fridge space, lunch boxes should be no bigger than 20 by 30cms. We definitely don't have space for insulated/padded lunch boxes with water bottles attached. They are not necessary as we have fridges to keep the lunches cool.

Water

Water hydrates the brain which is vital for easy learning. Students are encouraged to consume water during the day. We cannot over emphasise how important this is to learning and we vouch for its effectiveness.

Birthdays

Children love to bring along a cake to share with the class. We don't mind children bringing cake to share but would appreciate it if they were cupcakes, pre-cut cake or icy poles. If they're having a party to which everyone is invited, we are happy to hand out the invitations. However, if all the children are not being invited please ensure that you or your child hand out the invitations discreetly. Feelings are easily hurt at this age.

Food

The food that children eat influences their behaviour which affects their learning [see Sue Dengate's website for further information]. As such we encourage children to eat their plain, nourishing food before any packaged, processed, sweetened and coloured food. The children are normally very hungry at recess time and need something substantial such as a sandwich, fruit and something along the same lines for lunch.

We have found that lots of packaged food, muesli bars, rollups and even

poppers end up in the bin. Please don't overfill the lunch boxes as, at this age, play is more interesting than eating and children are quick to discard any uneaten food when the play bell goes.

Canteen

Our canteen is promoting healthy eating as per the national guidelines. A canteen list will be provided. Should your child need to order recess or lunch, please write the order on a brown paper bag found in the lunch basket in our room. Please be aware that, although the children are often keen to buy from the canteen, a lot of the food is wasted.



Money

Bringing money to school can cause problems for small children and their teachers. Buying friends, bribery, coercion, stealing, losing money and lying are problems

which may occur and could lead to tears and distress.

If your child must bring money to school make sure it is a small amount for a specific purpose e.g. popcorn or an ice cup. They then must give it to their teacher before school and it will be placed in an envelope with their name on it. If it is not given to the teacher for safe keeping, we can't be responsible for its loss.

Tiredness

For at least a term some of the children will be very tired at the end of the day so please don't plan too many extra curricula activities. An early dinner and an early night will help them cope best.



Separation Issues

If you know your child has separation issues please feel free to stay as long as you like. When you are ready to leave let us know and then simply go. Prolonging your departure doesn't help your child settle in and rarely are there children who continue to be distressed once parents have gone.

After School

The bell goes at 2:45pm and we ask that all children are picked up promptly. The children going to After School Care will be collected by the staff until they become familiar with the routine. Other children will need

to be collected from their classroom. We need to know who will be collecting them as we will not let the children go wandering around the school looking for older siblings etc. If you are running late, don't worry as your child can wait in the classroom with the teacher for approximately 5 minutes before they are taken to the front office.

Volunteers

Reading

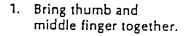
Readers are sent home each afternoon and need to be read, signed and returned the following morning. Parent volunteers are needed in the mornings to listen to the children reread their book and to give them a new book to take home. It is extremely important and valuable to have parents hear reading each morning. Please let your child's teacher know which day(s) you are able to assist with this.

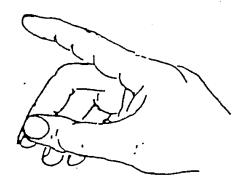
In closing

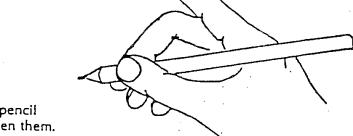
We hope that this information is useful for you. If you have any questions or concerns please make a time to discuss these with your child's teacher. Our aim is to make the first important year of school as enjoyable and stimulating as possible for every child in our class.

Larrakeyah Primary School 3 Packard St, Larrakeyah NT 0820 (08) 8981 3211 larrakeyah.admin@ntschools.net http://larrakeyahprimary.nt.edu.au/


Please encourage a good grip when holding a pencil







Place pencil between them.



- A. Hold pencil lightly.
- B. Write by moving whole hand not just fingers.
- C. Maintain good posture.

Triangular grips on pencils can help.



ower case formations Handwritingx-> starting point

		-				ods			tick			
	,	lady-bird spot	7	open mouth	twig	short stick,	ck		mouth, hanging stick	vig	tail	k, ear
	7	ear		nen 1	eeler, twig	hort	tall stick		. han	tall stick, twig	gumnut, possum tail	twig, sloping stick,
	3	kangaroo and		6.	-	8	4		outh	ll sti	· pros	opin
		loeu.		u (+	7	7			ta	nut	j. sl
	Q	curly twirly						leaf	open	4	gum	twig
		vine				1	•		6-		_	_
	3	gum-nut cup					vine	tunn	af		-,	-,
	0	wide open mouth				eaf	nrly	ick.	nel la	w		uth
	S	Sammy snake		d Joey	outh	nnel l	curly, twirly vine	short stick, tunnel	tunı.	Sammy snake	[mig	ear. open mouth
	-	possum tail		an	u u	tu.		sh	stic	nmy	ng	do
		- feeler		kangaroo and Joey	twig, open mouth	tall stick, tunnel leaf	tall stick,	z,	hanging stick, tunnel leaf	San	gumnut cup tiny twig	x ear.
		tunnel leaf - stop	-	ka	ţ.	tal	tal		ha	N	ınnı	
		(pat of a tunnel)		þ	ø	4	-2	Lea	~		dan	twig.
apes	C	tunnel leaf						nne		stopi	n	tiny
sr si	j	twig		-		ail		f. tu	ride	-		up.
Lette		sloping sticks		rt stic	stick	sum t	-	el lea	n it u	el lea	ck	nut c
WA:	-	_hanging stick		sho.	tall	nos.	spot	tunn	ope.	tunn	rt st	. gum
VICTORIA; NT; WA: Letter sha		tall stick	-	open mouth, short stick	open mouth tall stick	open mouth, possum tail	possum tail, spot	short stick, tunnel leaf, tun	open mouth, open it wide	short stick, tunnel leaf - st	gumnut, short stick	gumnut cup. gumnut cup. ti
¥.	-	short stick		en	ren	nen	rssu	ort	ren	ort	mm	mm
ICTOR	9	open mouth	eners	do	6	do	70	, sh	do	sh	gu	gu
	_		7	-	-	-		- 5	-		-	3

2nd Edition 2008 ©B. Brann Casey the Caterpillar & The Magic Caterpillar Handwriting: A Process to develop correct letter formation.